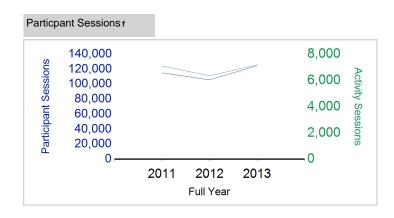
Term Report: West Lothian Council

Academic Year: 2013/2014, Term(s): Full Year

Putting Sport First

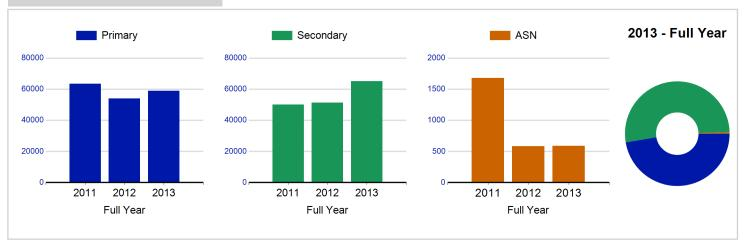
sportscotland the national agency for sport

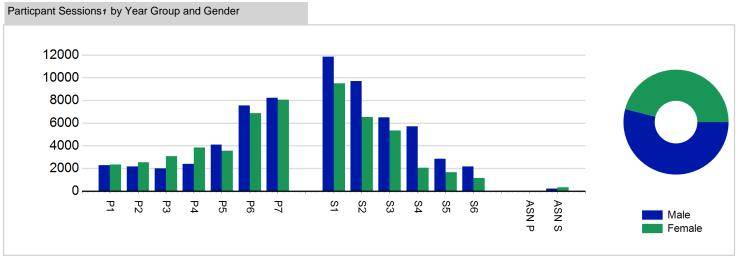


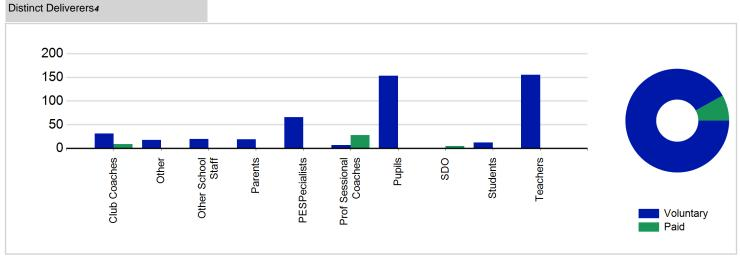
	2011	2012	2013
	Full Year	Full Year	Full Year
Activity Sessions	7,107	6,358	7,193
% Purely voluntary	74%	76%	80%
Activity Session Blocks2	794	734	829
Avg Activity Sessions / Block3	9.0	8.7	8.7
Different Activities	47	44	44
Participant Sessions	115,245	105,824	124,650
% Female	46%	46%	46%
Distinct Deliverers ₄	450	420	523
% Volunteers	90%	91%	92%
Qualified Volunteers	207	210	274
Secondary Pupils	69	82	153
Total Deliverer Sessions5	11,183	10,008	13,229
Avd Deliverers Sessions / Deliverer	24.9	23.8	25.3
School Club Links	514	581	736
Schools with at least 1link	79	79	78
Clubs with at least 1 link	60	89	89

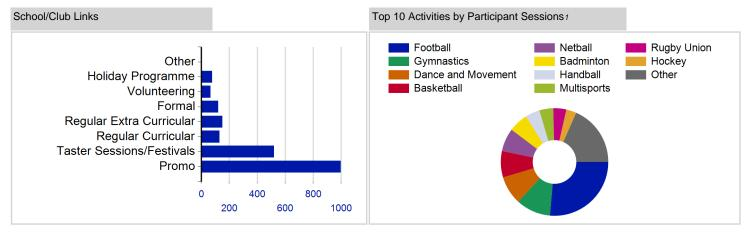
- 1. Participant Sessions are the 'visits' pupils have made to activities. These figures do not represent the distinct pupils, and should only be taken as indicative of participation
- 2. Activities are recorded in ASMO as 'Activity Session Blocks' which describe a group who meet to take part in an activity.
- 3. The Average Activity Sessions/Block figure shows the average length of a block (i.e. how many weeks did the average block run for?)
- 4. Distinct Deliverers are deliverers who have delivered at least one session of Active Schools supported activity across the selected year/term.
- 5. Deliverer Sessions are the 'visits' deliverers have made to activities. These figures do not represent the distinct deliverers, and should only be taken as indicative of delivery. Distinct deliverer information is only available at the local authority level.
- 6. Figures with N/A are not available for the 2008-11 phase of Active Schools. Charts which refer to information pre 2011 will show a huge increase from 0 this is because we cannot include any 2008-2011 data at this level.

Particpant Sessions 1 by School Type









Term Report: West Lothian Council

Academic Year : 2013/2014, Term(s) : Full Year

Putting Sport First

sportscotland the national agency for sport

Participant Sessions 1 by Yeargroup and Gender		Distinct Deliverers4 byType			
	Male	Female		Paid	Voluntary
P1	2,288	2,340	Parents	0	19
P2	2,174	2,533	Teachers	0	155
P3	1,999	3,073	PESPecialists	0	66
P4	2,410	3,843	Other School Staff	0	20
P5	4,093	3,566	Club Coaches	9	31
P6	7,553	6,857	Prof Sessional Coaches	28	7
P7	8,228	8,050	Students	0	12
			Pupils	0	153
S1	11,854	9,490	SDO	5	0
S2	9,696	6,540	Other	0	18
S3	6,515	5,342	Total	42	481
S4	5,701	2,070			
S5	2,858	1,656			
S6	2,168	1,166			
ASN P	19	0			
ASN S	232	336			
Total	67,788	56,862			