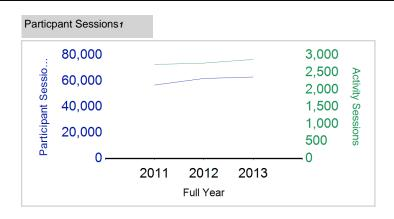
## Term Report: Inverclyde Council

Academic Year: 2013/2014, Term(s): Full Year

**Putting Sport First** 

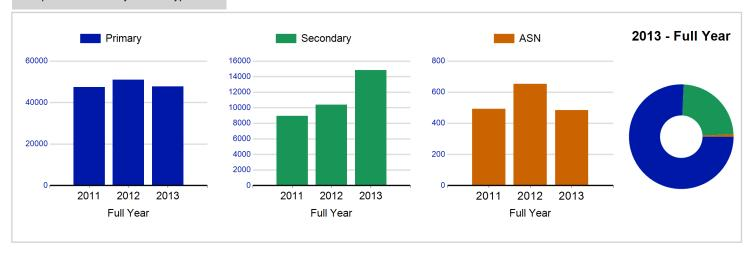
sportscotland the national agency for sport

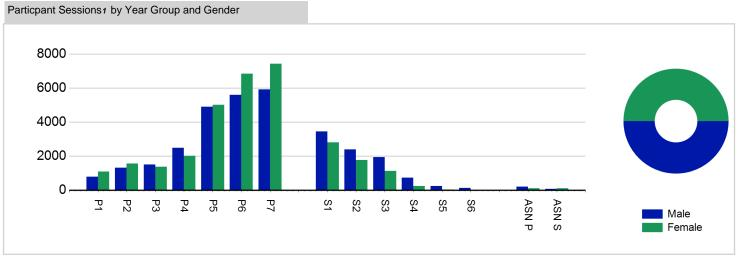


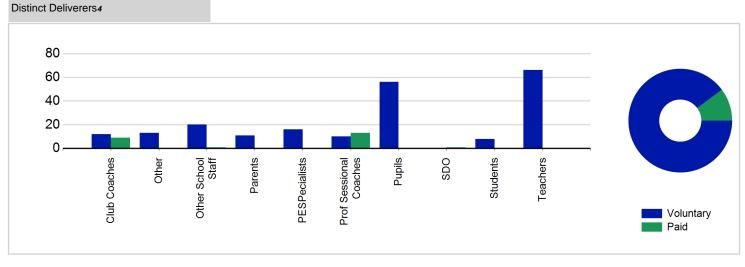
	2011	2012	2013
	Full Year	Full Year	Full Year
Activity Sessions	2,732	2,772	2,878
% Purely voluntary	71%	68%	73%
Activity Session Blocks2	364	388	419
Avg Activity Sessions / Block3	7.5	7.1	6.9
Different Activities	28	29	30
Participant Sessions	56,895	62,014	63,106
% Female	56%	53%	50%
Distinct Deliverers <sub>4</sub>	230	143	236
% Volunteers	85%	86%	90%
Qualified Volunteers	72	51	108
Secondary Pupils	26	14	56
Total Deliverer Sessions5	4,323	4,117	4,795
Avd Deliverers Sessions / Deliverer	18.8	28.8	20.3
School Club Links	179	287	233
Schools with at least 1link	29	30	27
Clubs with at least 1 link	37	35	27

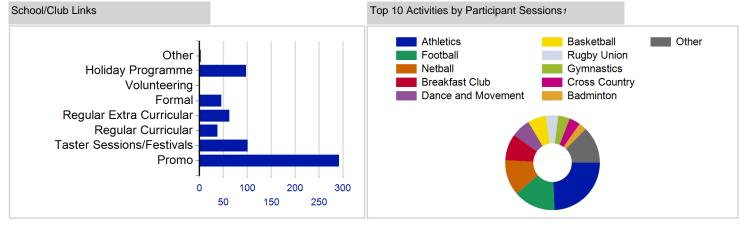
- 1. Participant Sessions are the 'visits' pupils have made to activities. These figures do not represent the distinct pupils, and should only be taken as indicative of participation
- 2. Activities are recorded in ASMO as 'Activity Session Blocks' which describe a group who meet to take part in an activity.
- 3. The Average Activity Sessions/Block figure shows the average length of a block (i.e. how many weeks did the average block run for?)
- 4. Distinct Deliverers are deliverers who have delivered at least one session of Active Schools supported activity across the selected year/term.
- 5. Deliverer Sessions are the 'visits' deliverers have made to activities. These figures do not represent the distinct deliverers, and should only be taken as indicative of delivery. Distinct deliverer information is only available at the local authority level.
- 6. Figures with N/A are not available for the 2008-11 phase of Active Schools. Charts which refer to information pre 2011 will show a huge increase from 0 this is because we cannot include any 2008-2011 data at this level.

## Particpant Sessions 1 by School Type









## Term Report: Inverclyde Council

Academic Year : 2013/2014, Term(s) : Full Year

**Putting Sport First** 

sportscotland the national agency for sport

Participant Sessions 1 by Yeargroup and Gender		Distinct Deliverers4 byType			
	Male	Female		Paid	Voluntary
P1	779	1,092	Parents	0	11
P2	1,315	1,552	Teachers	0	66
P3	1,511	1,366	PESPecialists	0	16
P4	2,482	2,007	Other School Staff	1	20
P5	4,892	5,011	Club Coaches	9	12
P6	5,596	6,845	<b>Prof Sessional Coaches</b>	13	10
P7	5,922	7,426	Students	0	8
			Pupils	0	56
<b>S1</b>	3,441	2,811	SDO	1	0
S2	2,383	1,762	Other	0	13
<b>S</b> 3	1,934	1,130	Total	24	212
S4	734	233			
S5	246	31			
S6	121	0			
ASN P	195	104			
ASN S	75	110			
Total	31,626	31,480			