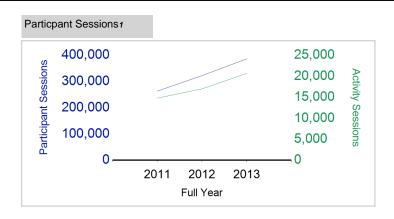
Term Report: Fife Council

Academic Year: 2013/2014, Term(s): Full Year

Putting Sport First

sportscotland the national agency for sport

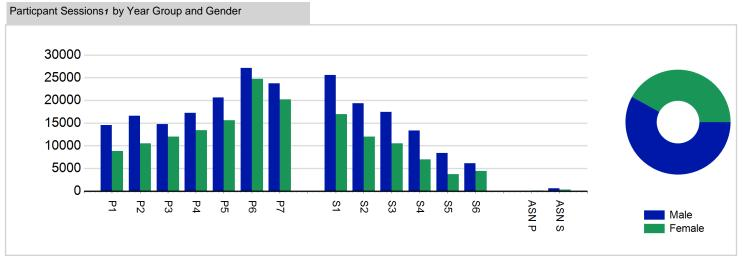


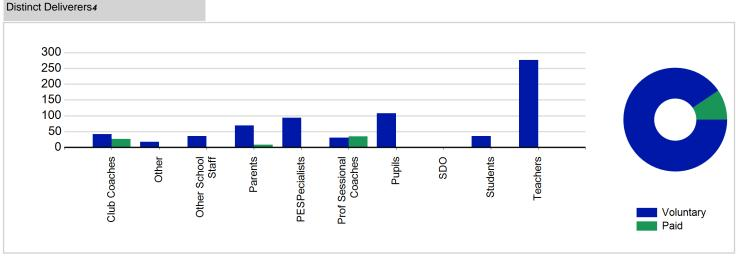
	2011	2012	2013
	Full Year	Full Year	Full Year
Activity Sessions	14,781	16,986	20,679
% Purely voluntary	70%	71%	67%
Activity Session Blocks2	1,591	1,763	2,101
Avg Activity Sessions / Block3	9.3	9.6	9.8
Different Activities	57	58	58
Participant Sessions	263,397	322,392	386,246
% Female	45%	43%	42%
Distinct Deliverers₄	758	768	783
% Volunteers	89%	87%	91%
Qualified Volunteers	427	382	494
Secondary Pupils	106	116	109
Total Deliverer Sessions5	20,920	25,179	31,684
Avd Deliverers Sessions / Deliverer	27.6	32.8	40.5
School Club Links	779	835	1,263
Schools with at least 1link	161	160	158
Clubs with at least 1 link	162	151	153

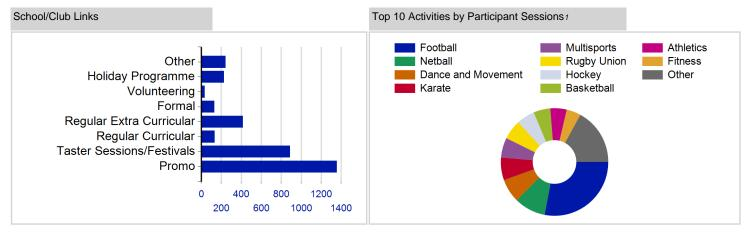
- 1. Participant Sessions are the 'visits' pupils have made to activities. These figures do not represent the distinct pupils, and should only be taken as indicative of participation
- 2. Activities are recorded in ASMO as 'Activity Session Blocks' which describe a group who meet to take part in an activity.
- 3. The Average Activity Sessions/Block figure shows the average length of a block (i.e. how many weeks did the average block run for?)
- 4. Distinct Deliverers are deliverers who have delivered at least one session of Active Schools supported activity across the selected year/term.
- 5. Deliverer Sessions are the 'visits' deliverers have made to activities. These figures do not represent the distinct deliverers, and should only be taken as indicative of delivery. Distinct deliverer information is only available at the local authority level.
- 6. Figures with N/A are not available for the 2008-11 phase of Active Schools. Charts which refer to information pre 2011 will show a huge increase from 0 this is because we cannot include any 2008-2011 data at this level.

Particpant Sessions 1 by School Type









Term Report: Fife Council

Academic Year : 2013/2014, Term(s) : Full Year

Putting Sport First

sportscotland the national agency for sport

Participant Sessions 1 by Yeargroup and Gender		Distinct Deliverers4 byType			
	Male	Female		Paid	Voluntary
P1	14,568	8,851	Parents	8	69
P2	16,606	10,519	Teachers	0	276
P3	14,793	12,018	PESPecialists	1	94
P4	17,274	13,436	Other School Staff	1	36
P5	20,630	15,598	Club Coaches	27	42
P6	27,166	24,780	Prof Sessional Coaches	35	31
P7	23,771	20,189	Students	1	36
			Pupils	1	108
S1	25,589	16,941	SDO	0	0
S2	19,345	11,984	Other	0	17
S 3	17,467	10,546	Total	74	709
S4	13,335	6,971			
S5	8,418	3,761			
S6	6,137	4,463			
ASN P	60	128			
ASN S	604	298			
Total	225,763	160,483			