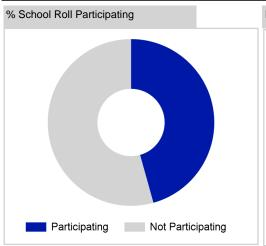
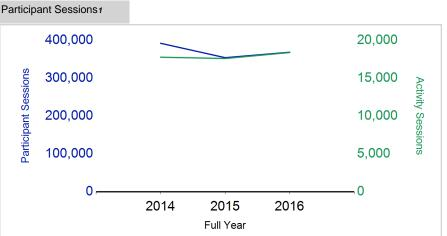
Term Report: South Lanarkshire Council

Academic Year: 2016/2017, Term(s): Full Year

Putting sport first







	2014	2015	2016
	Full Year	Full Year	Full Year
Activity Sessions	17,765	17,596	18,382
% Purely voluntary	84%	83%	86%
Activity Session Blocks3	2151	2218	2381
Avg. Activity Sessions / Block4	8.3	7.9	7.7
Different Activities	61	60	60
Participant Sessions₁	392,070	354,058	368,390
% Female	48%	47%	48%
Distinct Participants ₂	19,487	20,038	20,130
Total School Roll	43,229	43,547	43,547
% Participating	45%	46%	46%
Distinct Deliverers₅	873	862	1,056
% Volunteers	93%	92%	89%
Qualified Volunteers	459	476	405
Secondary Pupils	186	152	204
Total Deliverer Sessions6	31,017	26,676	30,723
Avg. Deliverers Sessions / Deliverers	35.5	30.9	29.1
School Club Links	1,044	1,194	980
Schools with at least one link	144	145	143
Clubs with at least one link	108	97	83

^{1.} Participant Sessions are the 'visits' pupils have made to activities. These figures do not represent the distinct pupils, and should only be taken as indicative of participation

^{2.} Distinct participants are pupils who have attended at least one session of Active Schools supported activity across the selected year/term (whether this was in a single or multiple school activity).

3. Activities are recorded in ASMO as 'Activity Session Blocks' which describe a group who meet to take part in an activity.

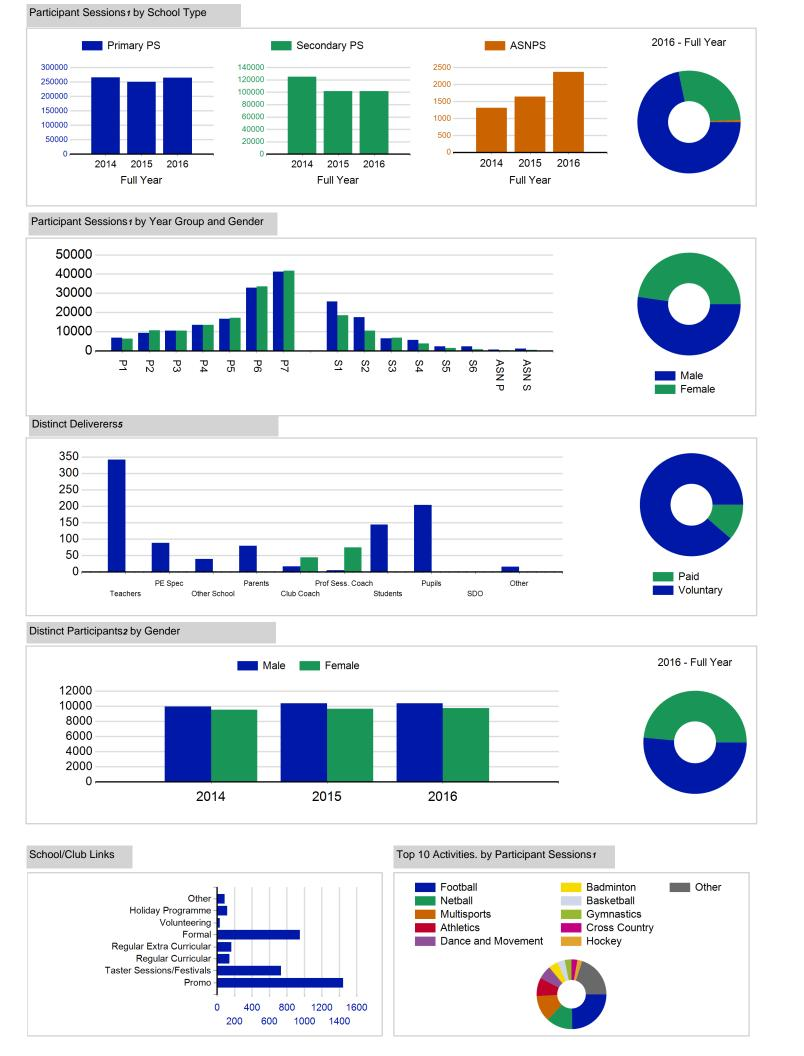
4. The Average Activity Sessions/Block figure shows the average length of a block (i.e. how many weeks did the average block run for?)

5. Distinct Deliverers are deliverers who have delivered at least one session of Active Schools supported activity across the selected year/term.

^{6.} Deliverer Sessions are the 'visits' deliverers have made to activities. These figures do not represent the distinct deliverers, and should only be taken as indicative of delivery. Distinct deliverer information is only available at the local authority level.

^{7.} School Roll defails are taken from the Pupil Census as at September of the Academic Year. Summaries available at http://www.gov.scot/topics/statistics/browse/school-education/datasets

^{8.} Distinct Participant data collection 2011 onwards



Term Report: South Lanarkshire Council

Academic Year: 2016/2017, Term(s): Full Year

Putting sport first

Total

sportscotland the national agency for sport

Participant Sessions ₁ by Year Group and Gender			Distinct Deliverers by Type		
	Male	Female		Paid	Voluntary
P1	6,755	6,369	Teachers		342
P2	9,373	10,592	PE Spec		88
P3	10,425	10,501	Other School		40
P4	13,435	13,419	Parents		80
P5	16,704	17,231	Club Coach	44	17
P6	32,853	33,594	Prof Sess. Coach	75	5
P7	41,292	41,783	Students		144
			Pupils		204
S1	25,619	18,530	SDO	1	
S2	17,559	10,413	Other		16
S3	6,484	6,720	Total	120	936
S4	5,697	3,813			
S5	2,343	1,427			
S6	2,291	798			
ASN P	534	294			
ASN S	1,107	435			
Total	192,471	175,919			
Distinct Participants2 by Gender					
Male		10,382			
Female		9,748			

20,130