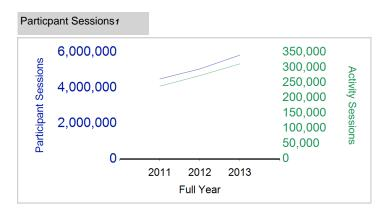
Term Report: National

Academic Year : 2013/2014, Term(s) : Full Year

Putting Sport First

sport scotland

the national agency for sport



	2011	2012	2013
	Full Year	Full Year	Full Year
Activity Sessions	238,514	273,405	312,043
% Purely voluntary	65%	66%	67%
Activity Session Blocks2	28,263	32,551	36,765
Avg Activity Sessions / Block3	8.4	8.4	8.5
Different Activities	109	113	111
Participant Sessions,	4,498,837	5,062,805	5,840,036
% Female	46%	46%	46%
Distinct Deliverers4	15,792	19,321	19,180
% Volunteers	84%	85%	84%
Qualified Volunteers	7,694	9,405	8,932
Secondary Pupils	2,803	3,506	3,785
Total Deliverer Sessions5	440,338	495,985	568,475
Avd Deliverers Sessions / Deliverer	27.9	25.7	29.6
School Club Links	14,538	18,241	21,226
Schools with at least 1link	2,404	2,440	2,456
Clubs with at least 1 link	2,225	2,423	2,579

1. Participant Sessions are the 'visits' pupils have made to activities. These figures do not represent the distinct pupils, and should only be taken as indicative of participation

2. Activities are recorded in ASMO as 'Activity Session Blocks' which describe a group who meet to take part in an activity.

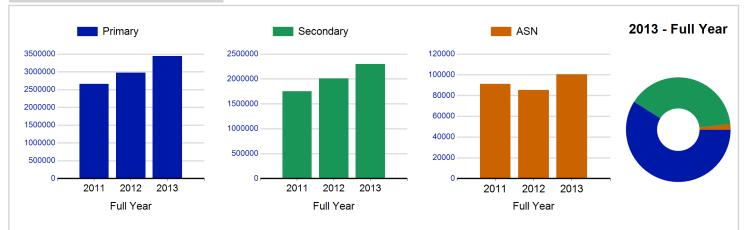
3. The Average Activity Sessions/Block figure shows the average length of a block (i.e. how many weeks did the average block run for?)

4. Distinct Deliverers are deliverers who have delivered at least one session of Active Schools supported activity across the selected year/term.

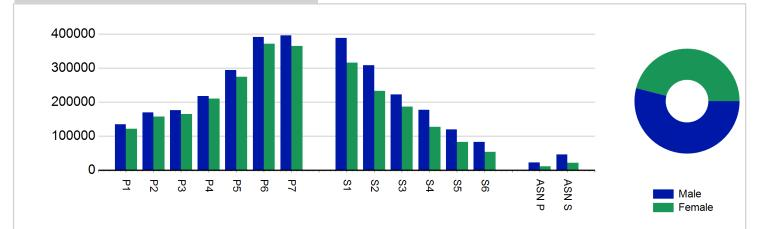
5. Deliverer Sessions are the 'visits' deliverers have made to activities. These figures do not represent the distinct deliverers, and should only be taken as indicative of delivery. Distinct deliverer information is only available at the local authority level.

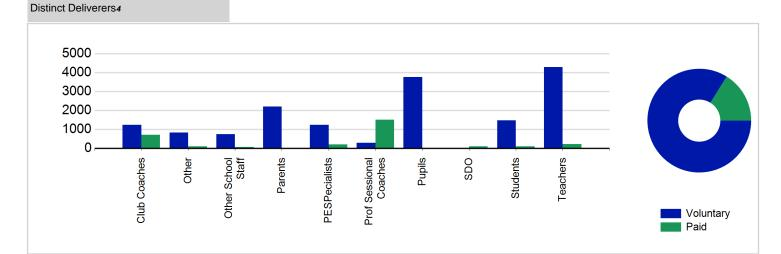
6. Figures with N/A are not available for the 2008-11 phase of Active Schools. Charts which refer to information pre 2011 will show a huge increase from 0 – this is because we cannot include any 2008-2011 data at this level.

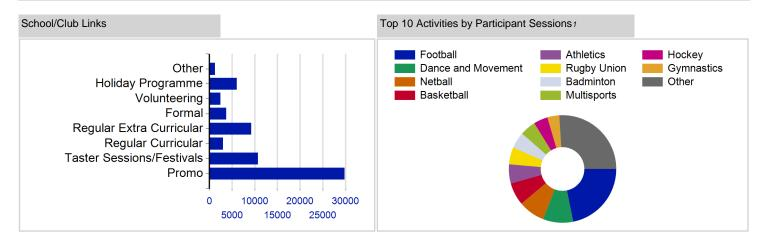
Particpant Sessions1 by School Type



Particpant Sessions1 by Year Group and Gender







Term Report: National

Academic Year : 2013/2014, Term(s) : Full Year

Putting Sport First

sportSCOtland the national agency for sport

Participant Sessions1 by	Yeargroup and Gender		Distinct Deliver
	Male	Female	
P1	134,566	120,961	Parents
P2	169,298	157,418	Teachers
P3	176,307	164,523	PESPecialis
P4	217,881	210,331	Other Scho
P5	294,178	274,284	Club Coach
P6	391,697	371,313	Prof Sessio
P7	395,556	364,991	Students
			Pupils
S1	388,174	315,688	SDO
S2	308,114	233,163	Other
S3	222,393	186,679	Total
S4	177,437	126,744	
S5	119,735	82,870	
S6	82,337	53,042	
ASN P	22,062	11,005	
ASN S	46,302	20,987	
Total	3,146,037	2,693,999	

Distinct Deliverers4 byType		
	Paid	Voluntary
Parents	18	2,204
Teachers	221	4,290
PESPecialists	209	1,242
Other School Staff	70	745
Club Coaches	719	1,231
Prof Sessional Coaches	1,511	298
Students	107	1,484
Pupils	28	3,757
SDO	100	0
Other	113	833
Total	3,096	16,084