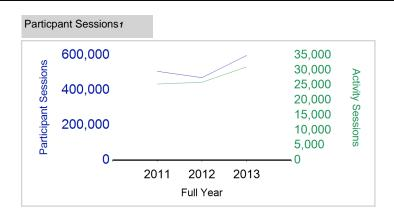
Term Report: Glasgow City Council

Academic Year: 2013/2014, Term(s): Full Year

Putting Sport First

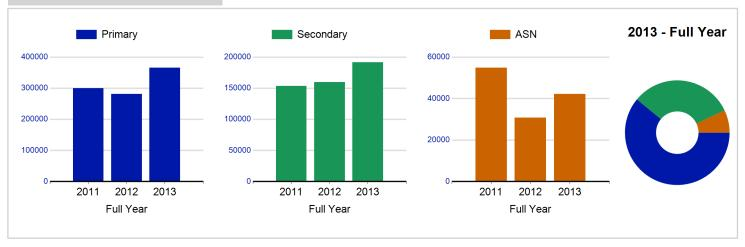
sportscotland the national agency for sport

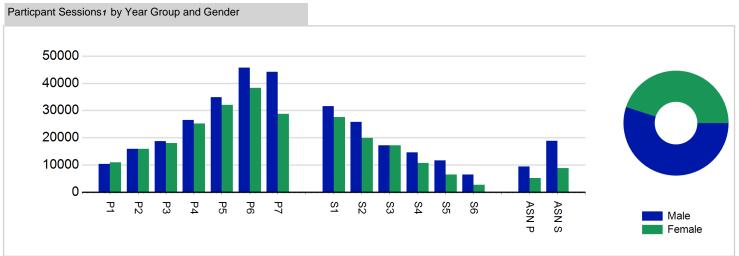


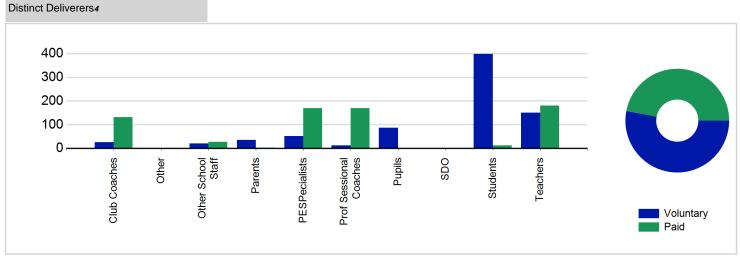
	2011	2012	2013
	Full Year	Full Year	Full Year
Activity Sessions	25,421	25,982	31,125
% Purely voluntary	34%	40%	38%
Activity Session Blocks2	2,917	3,078	3,827
Avg Activity Sessions / Block3	8.7	8.4	8.1
Different Activities	65	63	67
Participant Sessions	508,248	471,742	599,061
% Female	42%	41%	45%
Distinct Deliverers₄	1,218	1,296	1,475
% Volunteers	47%	50%	53%
Qualified Volunteers	325	365	523
Secondary Pupils	78	68	88
Total Deliverer Sessions5	37,222	38,701	43,731
Avd Deliverers Sessions / Deliverer	30.6	29.9	29.6
School Club Links	894	1,139	1,219
Schools with at least 1link	185	183	191
Clubs with at least 1 link	178	172	191

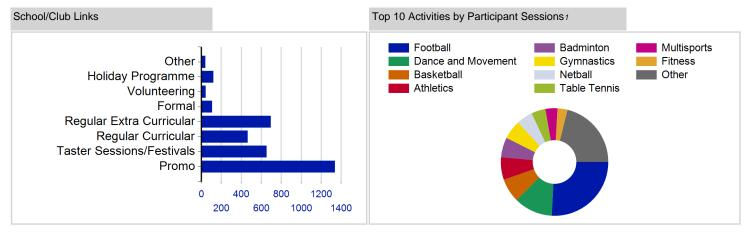
- 1. Participant Sessions are the 'visits' pupils have made to activities. These figures do not represent the distinct pupils, and should only be taken as indicative of participation
- 2. Activities are recorded in ASMO as 'Activity Session Blocks' which describe a group who meet to take part in an activity.
- 3. The Average Activity Sessions/Block figure shows the average length of a block (i.e. how many weeks did the average block run for?)
- 4. Distinct Deliverers are deliverers who have delivered at least one session of Active Schools supported activity across the selected year/term.
- 5. Deliverer Sessions are the 'visits' deliverers have made to activities. These figures do not represent the distinct deliverers, and should only be taken as indicative of delivery. Distinct deliverer information is only available at the local authority level.
- 6. Figures with N/A are not available for the 2008-11 phase of Active Schools. Charts which refer to information pre 2011 will show a huge increase from 0 this is because we cannot include any 2008-2011 data at this level.

Particpant Sessions 1 by School Type









Term Report: Glasgow City Council

Academic Year : 2013/2014, Term(s) : Full Year

Putting Sport First

sportscotland the national agency for sport

Participant Sessions 1 by Yeargroup and Gender		Distinct Deliverers4 byType			
	Male	Female		Paid	Voluntary
P1	10,390	10,968	Parents	3	35
P2	15,917	15,901	Teachers	181	150
P3	18,721	18,018	PESPecialists	169	52
P4	26,496	25,146	Other School Staff	27	21
P5	34,869	32,089	Club Coaches	131	26
P6	45,701	38,248	Prof Sessional Coaches	169	12
P7	44,135	28,711	Students	13	398
			Pupils	1	87
S1	31,567	27,593	SDO	0	0
S2	25,821	19,853	Other	0	0
S3	17,222	17,194	Total	694	781
S4	14,596	10,720			
S5	11,584	6,444			
S6	6,395	2,645			
ASN P	9,390	5,135			
ASN S	18,818	8,774			
Total	331,622	267,439			